

### **Electric submersible pumps** with cutter system for sewage and effluent.

### Barracuda GRP 56-111

#### **Application**

The installation of conventional sewer systems in areas of low population like small villages, farms or under difficult topographic conditions is often extremely expensive, mainly because of the high cost for large diameter pipework installation. HOMA provides the perfect, economical alternative with Barracuda grinder pump pressure sewage systems. The Barracuda pumps cut all solids present in the sewage into small particles. This allows the use of pipes from 50 mm diameter, which can be easily laid at low cost with a minimum of construction work.

The range of GRP 56-111 models offer unique hydraulic performance, combined with high efficiency and a supreme quality standard. These pumps are applied wherever extreme high head pumping capability up to 7 bar is required.

DIN EN 12050-1: Conformity and design approved and controlled by LGA, certificate No. 0220119.

Pumped liquid: Waste water or sewage containing soft solids. Max. liquid temperature: 35°C, short term up to 60°C.

Operation: Permanent (S1)

#### Design

Fully submersible, compact integrated motor-pump consisting of:

Pump: Single stage centrifugal pump with horizontal discharge DN 50.

Impeller: Open multi-channel impeller. Cutter system at pump inlet consisting of stationary cutter ring and blade rotor from hardened (45 rockwell C scale minimum) high alloy stainless steel

Motor: Fully submersible, pressuretight electric motor, three phase, oilfilled. Thermal sensors embedded in stator winding. Insulation class H. Degree of motor protection IP 68. Cable connection chamber totally isolated from motor housing.

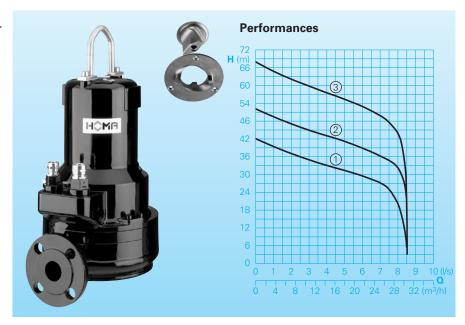
Cable:

H07RN-F7G1,5 and 5G 1,5

Model Ex:

H07RN - F-PLUS 10G1,5 and 4G1,5.

Shaft/Bearing: Large diameter stainless steel rotor shaft, pre-lubricated bearings.



#### **Technical Data**

Curve No.	Pump type	Motor input P1(kW)	Motor output P <sub>2</sub> (kW)	Voltage 50 Hz (V)	Speed (rpm)	Nominal current (A)	Weigh Stand mod.	
1	GRP 56 (U)D(Ex)	7,5	6,4	400-415/3Ph	2900	13,0	104	108
2	GRP 76 (U)D(Ex)	7,5	6,4	400-415/3Ph	2900	13,0	104	108
3	GRP 111 (U)D(Ex)	11,0	9,5	400-415/3Ph	2900	18,8	107	111

Discharge: DN 50 Cable length: 10 m Model U: With cooling jacket Model Ex: Explosion proof

Seals: Combination of mechanical seals (silicon-carbide) in a separate oilchamber. Oil inspection from outside. Electronic seal probe fitted into the oil chamber.

Motorjacket: All models available with jacket cooling for drywell installation or not fully submerged operation.

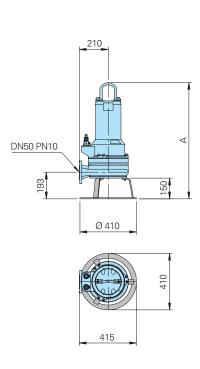
Explosion protection: All models available with explosion proof motors according to 
Il 2 G EEx de [ib] IIBT4.

Materials:	
Pump housing, impeller, motor housing	Cast iron GG25/EN-GJL-250
Cutter system	Stainless steel 1.4122
Mechanical seals	Silicon-carbide/ silicon-carbide
Rotor shaft, screws, cooling jacket (U)	Stainless steel
Seal kit	Perbonane

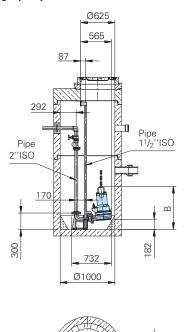
#### **Equipment supplied**

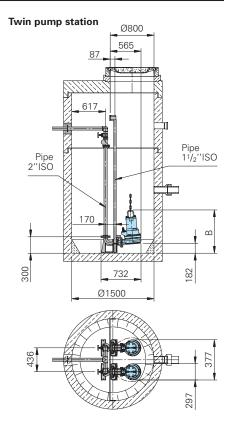
Pump with 10 m of cable.

# Free standing pump with ringbase stand GRP 56 - GRP 111 (U) D (Ex)



#### Permanent sump installation Single pump station





all dimensions in mm

## Permanent sump installation with auto-coupling system

Permanent installation utilizing a submerged auto-coupling guide rail system for automatic connection and disconnection of the pump from the pipework from outside the sump. Applicable for single and multi pump stations.

Advantages: Little space requirement, easy pump service and maintainance.

297

GRP 76 (U)	771 (775)	790 (794)
GRP 111 (U)	844 (848)	862 (866)

771 (775)

Type

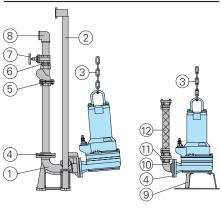
GRP 56 (U)

**Accessories** 

rail bracket

В

790 (794)



Part Description	Dimension	Part No.
① Auto-coupling system type KK50/50, with: - Cast iron auto-coupling with flange and thread - Cast iron flanged pump	DN50	8604012
coupling	DN50	
- Cast iron upper slide		

Part Description	Dimension	Part No.
Auto-coupling system complete or partial in stainless steel	all types	on request
Screw-kits for installation of coupling system	/	on request
② Guide rails, pair, per m steel galvanized stainless steel	1 <sup>1</sup> /2" dia. 1 <sup>1</sup> /2" dia.	2190155 2190254
③ Lifting chain, per m steel galvanized stainless steel	BSP 1 <sup>1</sup> / <sub>2</sub> " BSP 1 <sup>1</sup> / <sub>2</sub> "	2800380 2800384
Shackle steel galvanized for chain stainless steel for chain		2801380 2801390
4 Threaded flange	DN 50/ BSP 2" F	2215050
⑤ Cast iron swing check valve	BSP 2" F	2212903
Galvanized double nipple	BSP 2" M	2009018

Part Description	Dimension	Part No.
7 Bronze gate valve	BSP 2" F	2216020
8 90° galvanized elbow	BSP 2" F	2113606
T-piece for twin pump operation	BSP 2" F	2114306
Ring base stand		7321465
10 90° galvanized elbow	BSP 2" M/F	2111506
① STORZ-fixed coupling	C-BSP 2" M	2010203
® Reinforced hose, per m (inner dia.)	50 mm Ø	2632050
STORZ-hose coupling with spigot	C-52 mm Ø	2013003
Hose band	2"	2306009
Synthetic pressure hose with rubber lining and couplings, C-52 mm dia.	10 m 15 m 20 m 30 m	2611310 2611315 2611320 2611330
Control panel for- single or twin pump stations for automatic operation	C	n request



HOMA Pumpenfabrik GmbH P.O.Box 22 63, D-53814 Neunk.-Seelscheid Tel. +49 (0) 22 47/702-0, Fax +49 (0) 22 47/702-44 e-mail: info@homa-pumpen.de www.homapumps.com

BSP1/2"