equostat 3



Unmatched Metal Hardness Testing

The Equostat 3 hardness tester can be connected both to the portable Equotip 3 platform and directly to a PC, with graphic user guidance

Hardness Measurements made easy

Stationary hardness testers can only accomodate test pieces of limited size. Moreover, transportation of the test pieces is often impractical. The Equostat 3 works well in outdoor, factory and lab environments, and has only very few requirements on test piece geometries. The Equostat 3 probe can be connected directly to a laptop or PC, on which live user guidance dialogs as well as the hardness readings are displayed. Alternatively, the probe plugs into the Equotip 3 indicating device to combine the Rockwell principle of Equostat 3 with the Leeb rebound principle of Equotip to become the most versatile hardness tester.

Stable Measurements according to DIN 50157 and ASTM B724

In contrast to other portable hardness test methods, such as UCI, Equostat 3 generates (via penetration depth measurements) true hardness readings rather than a comparative value. Compared to stationary testers, Equostat 3 uses a sharper indenter and smaller loads. The test method is standardized both according to DIN 50157 (metals) and ASTM B724 (aluminum). The conversions from Rockwell hardness to many other scales follow the ISO 18265 and the ASTM E140 tables. The Equostat 3 displays the signal curve as well as operating instructions in real time. This enables users to achieve the most repeatable measurements of any commercially available hardness tester.

Benefits to the Customer

Standards conformance: True hardness reading rather than comparative value; conforms to DIN 50157 and ASTM B724 with ISO 18265 or ASTM E140 conversions.

Uniqueness: The first hardness tester that connects directly to a PC and to the portable Equotip 3 testing platform.

User guidance: The user is instructed precisely when to apply and release the test loads; the displayed signal curve enables the user to judge the quality of the measurement.

Repeatability: Unmatched by the competition.

Robustness: The new Equostat 3 indenter is extremely durable; the probe features a protective rubber sleeve.

Versatility: Measuring clamp, magnetic feet, and special feet adapt to most sample shapes.

Software: The included PC software package Equolink 3 addresses professional data management needs.





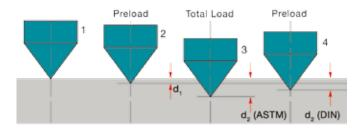
The Portable Rockwell Principle

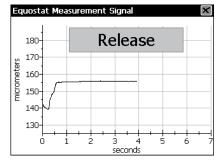
The hardness testing principle in Equostat 3 follows the Rockwell stationary test. During measurements with the Equostat 3 probe, a diamond indenter is forced into the test piece to be measured and then released back out of the material. The indentation depth of the diamond is continuously measured while the load is applied and released. From the indentation depths d_1 and d_2 recorded at two defined loads, the difference is calculated: $\Delta = d_2 - d_1$. The difference Δ is a direct measure of the hardness of the material, and is independent of the test direction.

There are three main differences to traditional stationary Rockwell tests:

- 1. The test loads are lower.
- 2. The Equostat 3 indenter is sharper.
- 3. The dwell times during a test are shorter.

Functionality that fits your Needs





Measurement on Basis of DIN 50157

Both depth measurements d_1 and d_2 are taken at preload, first during application (d_1) and then after release of the total load (d_2) . The difference between the depths d_1 and d_2 originates from the deformation response of the material to penetration.

Measurement on Basis of ASTM B724

The depth measurements are taken at preload (d_1) and at the total load (d_2) , respectively. This method is applicable to aluminum samples only.

User guidance dialogs

The measurement signal is displayed in real-time on a PC screen or the Equotip 3 indicating device. This allows the user to judge the quality of the ongoing measurement through evaluation of the signal curve.

Measurements are Non-Destructive

Due to the low test loads, Equostat 3 only penetrates a few micrometers of the test piece, making the test particularly suitable for:

- Scratch-sensitive and polished surfaces
- Thin parts, profiles and pipes with a wall thickness ≤ 2 mm
- Hardness profiles in heat-affected zone of welds



Equostat 3 probe connected to PC





Key Advantages to other Hardness Testing Methods

The Equostat 3 has a great number of advantages compared to other hardness testing techniques:

Compared to:	Equostat 3's key advantages are as follows:		
stationary Rockwell	Equostat 3 has lower loads permitting to test surface layers		
stationary Brinell	Equostat 3 indentations are much smaller		
Poldi hammer	Equostat 3 is a direct measurement, as opposed to a comparative test		
stationary Vickers	No optical readout necessary in Equostat 3		
micro Vickers	Equostat 3 can be used also in dirty environments		
Leeb rebound	Equostat 3 has no requirements on the sample weight		
Shore scleroscope	Equostat 3 measurements are independent of the test direction		
UCI	Equostat 3 achieves more repeatable testing with less user dependence, and is a direct measurement, as opposed to a comparative test		
TIV	Equostat 3 has very rugged diamond indenters		
electrical penetration depth	Also non-conductive samples can be tested with Equostat 3		

Test Piece Requirements

Probe setup	Minimum test piece thickness	Maximum test piece thickness	Test piece sur- face condition	Surface curvature	Maximum test piece hardness	Minimum spacing
50 N probe with clamp	1 mm at ~20 HB . 130 μm at ~70 HRC	40 mm	recommended mean surface roughness R _a < 2 µm to minimize data scatter		70 HRC	three times the diameter
50 N probe with round standard foot (ø = 42 mm)		N/A		foot to be used for plane surfaces		
50 N probe with tripod				very small curvatures acceptable		
50 N probe with long foot				very small curvatures acceptable	recommended < 60 HRC	of a test indentation
50 N probe with special feet				18 - 70 mm radius of curvature or 70 mm - ∞	70 HRC	

The Right Measuring Setup for the Application

To access various test locations and to accommodate user preferences, the Equostat 3 offers a range of adaptors.

The measuring clamp can easily be adjusted to the sample thickness.

- · Additional adaptors for bolts, wires and thin tubes further allow measurements on different sample geometries.
- Equostat 3 can be automated with third-party remote one-axis test setups and the Equotip 3 Automation Package.



Adaptors for different applications

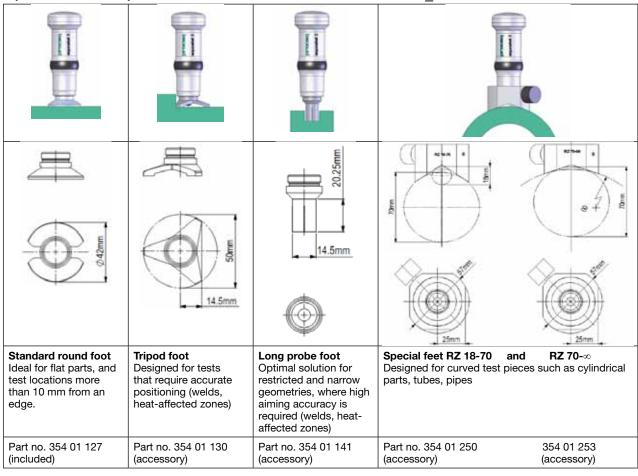






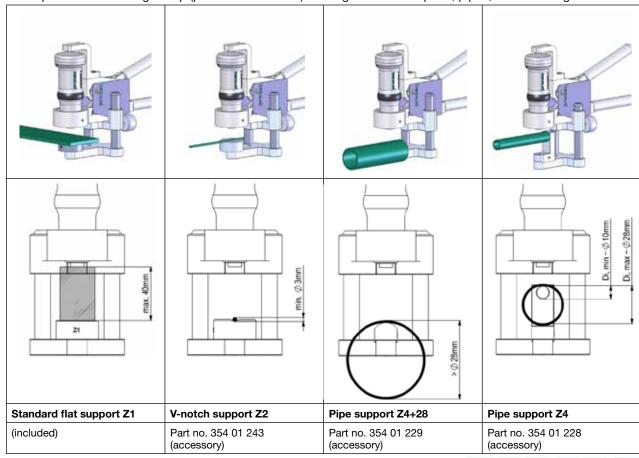
Equostat 3 Freehand probe feet:

equostat 3



Equostat 3 Clamp adapters:

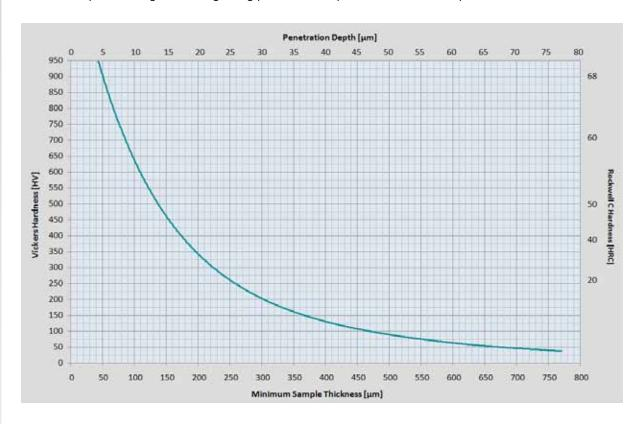
The Equostat 3 measuring clamp (part no. 354 01 200) is designed for small parts, pipes, and difficult geometries.





Measuring Thin Samples and Layers

DIN 50157, like other hardness testing standards, specifies the minimum thickness of the sample or layer under test to be at least 10 times the penetration depth of the indenter during the measurement. Thanks to its unique design, the penetration depth of Equostat 3 is very shallow, resulting in the unrivalled capability to measure thin samples and layers. The below chart provides a guideline regarding penetration depth and minimum sample thickness.



Technical Information Equostat 3

Equostat 3 Probe	
Measuring range	19-70 HRC; 19-70 HMMRC; 67-638 HB; 35-950 HV; 60-86 HRA; 29-107 HRB; 225-2250 MPa; 69-94 HR15N; 88-96 HR15T
Resolution	0.1 µm; 0.1 HRA; 0.1 HRB; 0.1 HRC; 0.1 HRE; 0.1 HRH; 0.1 HR15N; 0.1 HR15T; 1 HB; 1 HV; 0.1 HS; 1 MPa
Measuring accuracy	~ ± 1.5 HRC according to DIN 50157
Maximum test hardness	70 HRC
Test direction	any direction (no correction required)
Test loads	10 N / 50 N
Diamond indenter	angle 100.0° ± 0.5°
Equotip 3 Indicating Device	
Dimensions	170 x 200 x 45 mm (6.7 x 7.9 x 1.8 inches)
Weight	780 g (27.5 oz) plus battery pack 120 g (4.2 oz)
Display	4.7" QVGA LCD with adjustable contrast and backlight
Internal data storage	100'000 - 1'000'000 values (depending on data type)
Interface	Ethernet, USB 1.1, RS 232
Battery type	rechargeable Li ion or 3 standard size "C" cells
Battery max. charge voltage	4.2 V
Battery operation period	typically 10 hours
Operating temperature	0 to + 50 °C (32 to 122 °F)
Humidity	non-condensing, 90% max





Ordering Information

Part No.	Description	Picture
354 01 000	Equostat 3 Hardness Tester - Clamp Unit Consisting of: Indicating device with stand, AC adapter, Equostat 3 probe 50 N (with 2.0m 4-pole/ USB cable, indenter, round standard foot, protective rubber sleeve), measuring clamp, Equostat 3 test block (-62 HRC), USB cable, Equotip CD with Equolink 3 software and product documentation, operating instructions, product certificates, carrying case	
354 01 001	Equostat 3 Hardness Tester - Freehand Measuring Unit Consisting of: Indicating device with stand, AC adapter, Equostat 3 probe 50 N (with 2.0m 4-pole/ USB cable, indenter, round standard foot, protective rubber sleeve), Equostat 3 test block (~62 HRC), USB cable, Equotip CD with Equolink 3 software and product documentation, operating instructions, product certificates, carrying case	
354 01 002	Equostat 3 Hardness Tester - PC Unit Consisting of: Equostat 3 probe 50 N (with 2.0m 4-pole/USB cable, indenter, round standard foot, protective rubber sleeve), Equostat 3 test block (~62 HRC), Equotip CD with Equolink 3 software and product documentation, operating instructions, product certificates, carrying case	Procession of the Control of the Con
353 10 050	Equotip 3 Hardness Tester - Basic Unit Consisting of: Indicating device with stand, AC adapter, USB cable, Equotip CD with Equolink 3 software and product documentation, operating instructions, product certificates, carrying case	process
353 00 091	Equotip 3 Automation Package Consisting of: Activation code, 2.0m 4-pole cable with automation branch connector, Equotip CD with automation libraries, Equolink 3 software and product documentation, operating instructions	

Accessories

Part No.	Description	
354 01 200 354 01 127 354 01 130 354 01 141 354 01 250 354 01 253	Equostat 3 measuring clamp Equostat 3 round standard foot Equostat 3 tripod Equostat 3 long probe foot Equostat 3 special foot RZ 18 - 70 Equostat 3 special foot RZ 70 - ∞	
354 01 137	Equostat 3 protective rubber sleeve	

Part No.	Description	
357 41 100 357 42 100 357 44 100	Equostat 3 test blocks Equostat 3 test block calibrated by Proceq (~20 HRC) Equostat 3 test block calibrated by Proceq (~45 HRC) Equostat 3 test block calibrated by Proceq (~62 HRC)	
357 90 918 357 90 928 357 90 938	Test block calibrations by accredited institute Additional calibration in HB (ISO 6506-3) Additional calibration in HV (ISO 6507-3) Additional calibration in HR (ISO 6508-3)	

Applicable Standards

- DIN 50157 (2007)
- ISO 18265 (2003)
- ASTM B724
- ASTM E140 (2007)
- DGZfP Guideline MC 1 (2008)
- VDI / VDE Guideline 2616 Paper 1 (2010)

Service and Warranty Information

Proceq is committed to providing complete support for the Equostat 3 by means of our global service and support facilities. Furthermore, each instrument is backed by the standard Proceq warranty and extended warranty options.

Subject to change without notice. All information contained in this documentation is presented in good faith and believed to be correct. Proceq SA makes no warranties and excludes all liability as to the completeness and/or accuracy of the information. For the use and application of any product manufactured and/or sold by Proceq SA explicit reference is made to the particular applicable operating instructions.

Head Office

Proceq SA

Ringstrasse 2 CH-8603 Schwerzenbach

Switzerland

Phone: +41 (0)43 355 38 00 Fax: +41 (0)43 355 38 12

info@proceq.com www.proceq.com



